
PHILADELPHIA























HOST YOUR NEXT MEETING with confidence.



THE CENTER HAS RECEIVED GLOBAL BIORISK ADVISORY COUNCIL (GBAC) STAR ACCREDITATION

Recognized as the gold standard of safe venues, the Pennsylvania Convention Center is one of the largest venues in the northeast to receive the GBAC STAR $^{\text{\tiny M}}$ accreditation.

In addition, the Pennsylvania Convention Center has implemented enhanced policies and procedures to continue to provide the finest customer service and address the specific needs of customers.

BUILDING AND TECHNOLOGY UPGRADES

- Advanced plasma air purification technology for larger spaces and UV fixtures for smaller spaces
- KONE UV Light Sanitization escalator handrail installed.
- Ongoing process of replacing HVAC air filters with higher efficiency MERV-14 filters
- Renovated restrooms, new carpet, fresh paint, and vibrant LED lights throughout the convention center.
- Meeting room AV devices allow a presenter to wirelessly connect their own device to the monitor or screen eliminating the need to touch cables, common computers, or to insert USB drives

CLEAN & SAFE

VenueShield™ — ASM Global established venue cleaning protocol works with over 400 products that include the recommended requirements for disinfecting various surfaces.

Pennsylvania Convention Center's Deep Clean program addresses high traffic and touch areas, hand hygiene, team training, employee personal protective equipment, contactless entry, and housekeeping staff dedicated to increased sanitization efforts.

Not to mention ...

- Plenty of natural light
- Displays of local artwork
- Engaging architecture
- An intuitive, easy-to-navigate layout (just like the city)
- Free high-speed Wi-Fi in all public areas
- On-site business center
- Mamava nursing stations
- Connected to Aloft Philadelphia Downtown and Philadelphia Marriott Downtown



Named America's Favorite Marketplace in 2021!

Reading Terminal Market

Nibble your way through 80+ restaurants and merchants at America's original farmers' market.

The Franklin Institute

Explore the hands-on science museum —and its inventive event space—inspired by Benjamin Franklin.

City Hall & Dilworth Park

Check out our city's French-inspired architectural centerpiece and accompanying public park, a unique off-site event space.

Love Park

Say "cheese" in front of our famous picture-perfect LOVE statue.

Philadelphia Museum of Art

Follow all 72 of Rocky's steps. Then marvel at the cultural pulse of the city: the world-class Philadelphia Museum of Art, an amazing off-site venue.

Independence Hall

Free history lesson, anyone?
See where America's Founders signed the Declaration of Independence.

Liberty Bell

See the world-renowned symbol of American independence, free of charge.

Fashion District

Get clothes. Get eats. Get your kicks. All in downtown Philadelphia's new premier shopping destination, featuring go-tos like Nike, Columbia, AMC Theatres and City Winery.

East Market

Discover this refreshed hub for shopping, dining, living and entertaining.

The African American Museum in Philadelphia

Study the exhibits of our nation's first institution dedicated to the lives and works of African Americans.







A CONVENTION CENTER

just steps away from:

- Over 14,000+ rooms within the core of the Convention District of Center City and University City
- 1,000+ food establishments, 400+ outdoor cafes
- 100 off-site venue options, perfect for groups of any size

LESS THAN A 5-MINUTE WALK				
Hotel	Rooms			
Marriott Philadelphia Downtown	1,408			
Loews Philadelphia	581			
The Notary Hotel, Autograph Collection	499			
Element Philadelphia	460			
Residence Inn Philadelphia Center City	324			
The Ritz-Carlton Hotel	301			
W Philadelphia	295			
Hilton Garden Inn Philadelphia - Center City	279			
Hampton Inn Philadelphia Convention Center	250			
Home2 Suites Philadelphia Center City	248			
Canopy by Hilton	236			
Le Méridien Philadelphia	202			
Aloft Philadelphia Downtown	179			
Best Western Plus Philadelphia Convention Center Hotel	107			
Four Points by Sheraton Philadelphia - Center City	92			
Days Inn Philadelphia Convention Center	60			
ROOST East Market	60			
Sleep Inn - Center City	42			
Other Hotel Rooms	5			
TOTAL ROOMS WITHIN A 5-MINUTE WALK	5,628			

7-MINUTE DRIVE	
Hotel	Rooms
Sheraton Philadelphia University City	332
The Inn at Penn	245
The Study at University City	212
Homewood Suites by Hilton University City	136
AKA University City	133
TOTAL ROOMS WITHIN A 7-MINUTE DRIVE	14,073

5—10 MINUTE WALK	
Hotel	Rooms
Sheraton Philadelphia Downtown	760
DoubleTree by Hilton Philadelphia - Center City	481
Sonesta Philadelphia	439
The Logan Philadelphia Curio Collection by Hilton	391
Hyatt Centric Hotel Philadelphia	332
Sofitel Philadelphia	306
The Westin Philadelphia	294
Club Quarters Philadelphia	275
Kimpton Hotel Palomar Philadelphia	230
Cambria Hotel & Suites	223
Four Seasons Philadelphia at Comcast	219
The Windsor Suites	195
The Bellevue Hotel, Hyatt Unbound Collection	172
Holiday Inn Express Midtown	168
Fairfield Inn & Suites Philadelphia Downtown	119
The Inn at the Union League of Philadelphia	84
Rodeway Inn Center City Philadelphia	44
Urban Perch	30
ROOST Midtown	28
The Independent Hotel	24
The Racquet Club of Philadelphia	13
Other Hotel Rooms	81
TOTAL ROOMS WITHIN A 10-MINUTE WALK	10,536

10-MINUTE DRIVE	
Hotel	Rooms
Courtyard Philadelphia City Avenue	333
Hilton Philadelphia City Avenue	207
Homewood Suites by Hilton Philadelphia City Avenue	122
TOTAL ROOMS WITHIN A 10-MINUTE DRIVE	14,735

11—15 MINUTE WALK	
Hotel	Rooms
Wyndham Philadelphia Historic District	364
Warwick Hotel Rittenhouse Square	301
Kimpton Hotel Monaco Philadelphia	268
Motto by Hilton	252
Renaissance Philadelphia Downtown Hotel	152
The Rittenhouse	118
AKA Rittenhouse	78
Alexander Inn	48
ROOST Rittenhouse	27
Rittenhouse 1715, A Boutique Hotel	23
Morris House Hotel	15
TOTAL ROOMS WITHIN A 15-MINUTE WALK	12,030

16—25 MINUTE WALK					
Hotel	Rooms				
Philadelphia Marriott Old City	364				
Hilton Philadelphia at Penn's Landing	350				
Holiday Inn Express Philadelphia Penn's Landing	184				
Penn's View Hotel	51				
Best Western Plus Independence Park Hotel	36				
TOTAL ROOMS WITHIN A 25-MINUTE WALK	13,015				



KHIBITORS

PENNSYLVANIA CONVENTION CENTER

EXPANDED WORK RULES

Progressive work rules and streamlined services provide our customers with just the right amount of flexibility and independence they need, resulting in greater cost efficiencies and a better overall customer experience.

Our Pledge TO CUSTOMER SERVICE

IN THE CITY OF PHILADELPHIA, KNOWN FOR ITS HISTORY-MAKING MEETINGS, WE DO HEREBY ESTABLISH THAT ALL THOSE WHO GATHER IN OUR WORLD-CLASS FACILITY HAVE THE RIGHT TO:

EFFECTIVE MANAGEMENT

By bringing in industry-leader ASM Global to oversee our beautiful downtown Pennsylvania Convention Center, it's clear we're further dedicating ourselves to transparent, accountable and professional management for your meeting.

INDEPENDENCE AND FLEXIBILITY

Full-Time employees (Exhibitors) (as long as there is not an EAC Contracted to setup/dismantle the booth) have the freedom to:

- Setup and/or tear down their booths without limitation to size.
- Unload their personally owned vehicles using their own equipment, including dollies, luggage carriers, non-hydraulic carts, and two-to-four-wheel hand trucks.
- Use power tools and ladders (up to 6 feet) to setup and tear down exhibits.
- Install signage and floor coverings.
- Install and remove non-rented and non-public AV equipment.

SELF PROMOTION

Show managers have the freedom to place, move and remove easels, signs, and poster board materials.

EASY DISPLAY SETUP

Full-Time employees of the exhibiting company, and show managers have the freedom to open boxes, stock shelves, setup, plug in, hang up, and freely distribute their non-bulk products/literature within their booth without limitation to size of the booth.

DISPLAY MAINTENANCE

Full-Time employees of the exhibiting company have the freedom to perform maintenance on their own display equipment after the initial setup without limitation to size of the booth.

SKILLED PARTNERS

Our four labor partners are highly skilled and have received specialized training in hospitality services.

TWO PARTNERS. ONE DREAM TEAM.


With the combined leadership of ASM Global and the PHLCVB's team of destination experts, we are with you every step of the way ensuring your event is a success!

SIMPLE COMPUTER SETUP

Full-Time employees of the exhibiting company and show managers may setup, connect their own (non-rented) computers, tablets, and all computer components and any required low-voltage power supply equipment for non-public use. Our show labor will need to setup any rented equipment, registration and public-use computers & tablets including when using to collect Data. Public use of computers & tablets, in areas such as cyber cafes, exhibiting booth space and meeting rooms, are set by our show labor.

SUSTAINABLE green team

The Center, with its LEED® gold-certified expansion, is supported by an innovative, employee-led Green Team that actively manages the building's carbon footprint and ensures the ongoing implementation of best practices.







PENNSYLVANIA CONVENTION CENTER

by the numbers

MEETING ROOMS	82
Total square	240,542
footage	square feet
TOTAL SALEABLE	1 MILLION
SQUARE FOOTAGE	square feet

EXHIBIT HALL SPACE	679,000 square feet
Number of Halls	7
Main Level	528,000 contiguous square feet
Street Level	151,000 square feet

BALLROOM SPACE	86,920 square feet
Ballroom AB	31,512 square feet
Terrace Ballroom	55,408 square feet
GRAND HALL	34,960 square feet

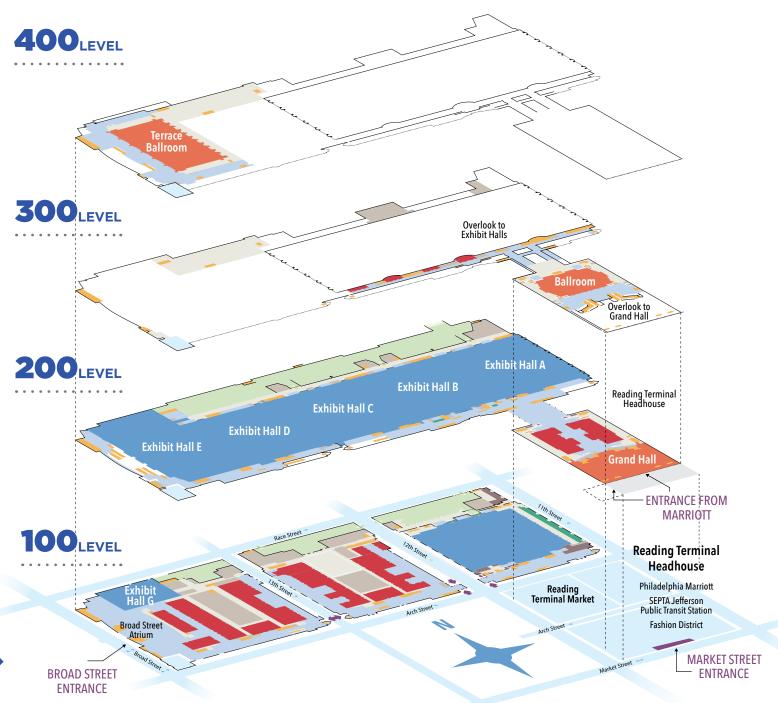






PENNSYLVANIA CONVENTION CENTER FLOOR PLANS

(STACKED)



FLOOR PLANS

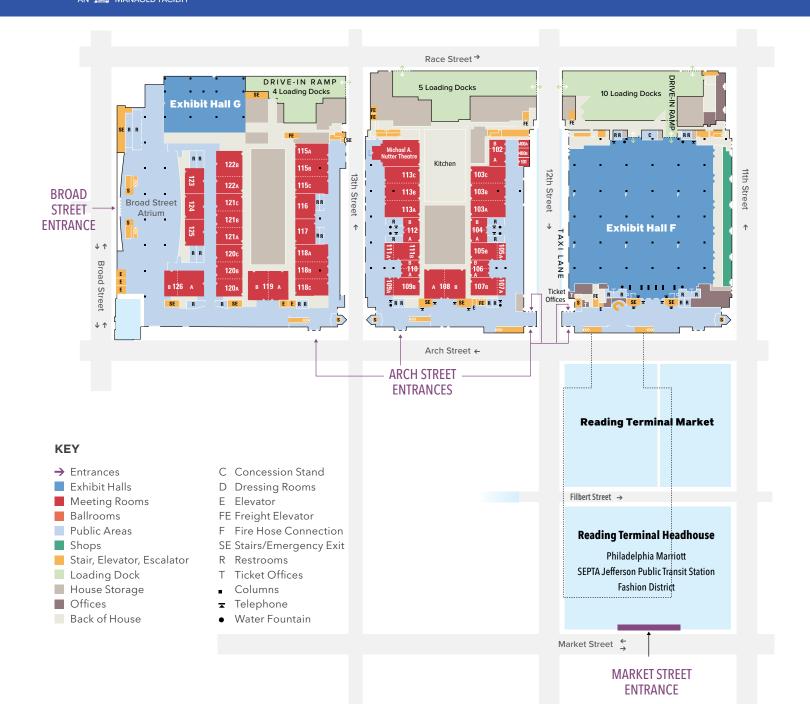
	100 LEVEL MEETING ROOMS									
Meeting Room	Gross Sq. Ft.	Width	Length	Ceiling Height	Banquet	Class Room	Theater	Hollow Square		
100-A	450	18′	25′	11′	20	18	40	20		
100-B	450	18′	25′	11′	20	18	40	20		
101	450	18′	25′	11′	20	18	40	20		
102-A	1,540	37'	38′	11′	60	60	126	40		
102-B	770	18′	38′	11′	20	20	56	20		
102-AB	2,146	58′	38′	11′	100	120	224	50		
103-A	3,036	39′	76′	17′	17' 150 14		288	70		
103-B *	3,036	39′	76′	17′	17' 130 128		268	70		
103-AB	6,080	80′	76′	17′	285	320	660	75		
103-BC	6,080	80′	76′	17′	285	320	660	75		
103-C	3,036	39′	76′	17′	150	144	288	70		
103- ABC	9,044	119′	76′	17′	540	556	1,057	80		
104-A	986	29′	34′	11′	40	40	84	30		
104-B	986	29′	34′	11′	40	40	84	30		
104-AB	1,972	59′	34'	11′	100	100	210	60		
105-A	802	19′	38′	13′	30	24	56	30		
105-B	2,406	59′	38′	13′	120	100	208	70		
105-AB	3,081	79′	38′	13′	170	168	336	70		
106-A	825	19′	39′	11′	20	20	56	30		
106-B	825	19′	39′	11′	20	20	56	30		
106-AB	1,521	39'	39′	11′	70	60	144	40		
107-A	802	19′	39′	13′	30	24	56	30		
107-B	2,406	59′	39′	13′	120	100	208	70		
107-AB	3,081	79′	39′	13′	170	168	336	70		
108-A	3,165	45′	66′	17′	150	140	319	80		
108-B	3,165	45′	66′	17′	150	140	319	80		
108-AB	6,006	91′	66′	17′	360	384	660	80		
109-A	802	19′	39′	13′	30	24	56	30		
109-B	2,406	59′	39′	13′	120	100	208	70		
109-AB	3,081	79′	39′	13′	170	168	336	70		
110-A	825	19′	39′	11′	20	20	56	30		
110-B	825	19′	39′	11′	20	20	56	30		
110-AB	1,521	39'	39′	11′	70	60	144	40		
111-A	802	19′	39′	13′	30	24	56	30		
111-B	2,406	59′	39′	13′	120	100	208	70		
111-AB	3,081	79′	39′	13′	170	168	336	70		
112-A	986	29′	34′	12′	40	40	84	30		
112-B	986	29′	34′	12′	40	40	84	30		
112-AB	1,972	58′	34′	12′	100	102	210	60		
113-A	3,036	39'	76′	17′	150	144	288	70		
113-B*	3,036	39'	76′	17′	135	130	280	70		
113-C	3,036	39′	76′	17′	150	144	288	70		
113-AB	6,004	59′	76′	17′	285	310	670	75		
113-BC	6,004	59′	76′	17′	285	310	670	75		
113-ABC	9,044	118′	76′	17′	540	556	1,057	80		

100 LEVEL MEETING ROOMS									
Meeting Room	Gross Sq. Ft.	Width	Length	Ceiling Height	Banquet	Class Room	Theater	Hollow Square	
Michael A. Nutter Theatre	6,300	81′3′′	58'6''	17' Low 21' High	600 Fixed Se	-		age / x 14′D	
115-A	2,964	39'	76′	18′	180	168	354	70	
115-B *	2,964	39'	76′	18′	160	154	326	48	
115-C	2,964	39'	76′	18′	180	168	354	70	
115-AB	6,004	79′	76′	18′	240	280	560	75	
115-BC	6,004	79′	76′	18′	240	280	560	75	
115-ABC	9,044	119′	39′	18′	500	556	1050	80	
116	2,655	59′	46′	12′	150	156	200	56	
117	2,655	59′	46′	12′	150	156	200	56	
118-A	2,964	39'	76′	18′	180	168	354	70	
118-B *	2,964	40′	76′	18′	160	154	326	48	
118-C	2,964	39'	76′	18′	180	168	354	70	
118-AB	6,004	79′	76′	18′	240	280	560	75	
118-BC	6,004	79′	76′	18′	240	280	560	75	
118-ABC	9,044	76′	119′	18′	500	556	1050	80	
119-A	3,082	46′	67′	18′	150	200	340	64	
119-B	3,082	46′	67′	18′	150	200	340	64	
119-AB	6,164	91′	67′	18′	380	384	724	88	
120-A	2,379	39'	59′	18′	120	132	252	56	
120-B	2,379	39'	59′	18′	120	132	252	56	
120-C	2,379	39'	59′	18′	120	132	252	56	
120-AB	4,661	79′	59′	18′	185	230	450	75	
120-BC	4,661	79′	59′	18′	185	230	450	75	
120-ABC	7,259	119′	59′	18′	400	528	858	80	
121-A	2,379	39'	59′	18′	120	132	252	56	
121-B	2,379	39'	59′	18′	120	132	252	56	
121-C	2,379	39'	59′	18′	120	132	252	56	
121-AB	4,661	79′	59′	18′	195	230	435	70	
121-BC	4,661	79′	59′	18′	195	230	435	70	
121-ABC	7,259	119′	59′	18′	400	528	858	80	
122-A	2,379	39'	59′	18′	120	132	252	56	
122-B	3,600	39'	59′	18′	200	220	350	64	
122-AB	6,040	99′	59′	18′	320	352	672	88	
123	2,596	59'	43′	12′	150	144	257	56	
124	2,596	59′	43′	12′	150	144	257	56	
125	2,596	59′	43′	12′	150	144	257	56	
126-A	3,540	60′	59'	18'	200	220	448	64	
126-B	1,830	30'	59'	18′	120	96	224	56	
126-AB	5,428	92'	59'	18′	350	384	714	88	

100 LEVEL EXHIBIT HALLS										
Room	Gross Sq. Ft.	Width	Length	Ceiling Height	Columns	10 x 10 Exhibits	Banquet**	Theater	Max Door Size	Loading Docks
Hall F *	125,000	368′	340′	15' Low	60′	477	5,240	9,200	24' x 16'	8
Hall G *	26,000	190′	179′	14' Low	60′	82	1,080	2,200	24' x 14'	4
Broad Street Atrium	23,400	90′	260′	113′	N/A	N/A	N/A	N/A	N/A	N/A

^{*} Rooms with columns ** Rounds of 10 Capacities shown are maximum with no furniture equipment. Please allow for a 15% decrease in capacities for AV requirements.

STREET ACCESS 100 LEVEL



THE MICHAEL A. NUTTER

Theatre

A NEW, STATE-OF-THE-ART, 600-SEAT, MULTI-PURPOSE THEATRE OFFERING A G4 FILM SCREEN, 4K CINEMA PROJECTOR AND 7.1 SURROUND SOUND.

PERFECT FOR CORPORATE MEETINGS, MOVIE SCREENINGS AND MUSICAL PERFORMANCES.

ADA ACCESSIBLE.



MAKING A great MEETING

SECOND-LEVEL EXHIBIT HALLS SHOWCASE 528,000 CONTIGUOUS SQUARE FEET OF OPEN EXHIBIT SPACE.

SECOND-LEVEL LOADING DOCKS ABOVE CITY TRAFFIC ALLOW TRACTOR TRAILERS TO DRIVE STRAIGHT UP TO THE EXHIBIT LEVEL.

	200 LEVEL MEETING ROOMS											
Meeting Room	Gross Sq. Ft.	Width	Length	Ceiling Height	Banquet	Class Room	Theater	Hollow Square				
201-A *	3,713	48′	79′	20′	180	168	340	70				
201-B	2,891	49'	59′	20′	160	140	315	56				
201-C *	3,713	49′	79′	20′	180	168	340	70				
201-AB	7,900	100′	79′	20′	195	210	550	80				
201-BC	7,900	100′	79′	20′	195	210	550	80				
201- ABC	11,771	149′	79′	20′	600	440	1,004	90				
202-A	1,450	24′	57′	16′	80	72	130	40				
202-B	1,450	24′	57′	16′	80	72	130	40				
202-AB	2,793	49'	57′	16′	160	130	336	70				
203-A	1,450	24′	57′	16′	80	72	130	40				
203-B	1,450	24′	57′	16′	80	72	130	40				
203-AB	2,793	49′	57′	16′	160	138	336	70				
204-A *	3,713	49′	79′	20′	180	168	340	70				
204-B	2,891	49′	59′	20′	160	140	338	70				
204-C*	3,713	49′	79′	20′	180	168	340	70				
204-AB	7,426	99′	79′	20′	275	285	585	75				
204-BC	7,426	99′	79′	20′	275	285	585	75				
204- ABC	11,771	149′	79′	20′	600	440	1,004	80				

GRAND HALL										
Gross Sq. Ft.	Width	Length	Ceiling Height	Columns	10 x 10 Exhibits	Theater	Max Door Size	Loading Docks		
34,960	152′	230′	90' low	N/A	N/A	N/A	7′10″ x 7′9″	N/A		

BRIDGE OVER ARCH STREET	
9,300 Sq. Ft.	


200 LEVEL EXHIBIT HALLS											
Room	Gross Sq. Ft.	Width	Length	Ceiling Height	Columns	10 x 10 Exhibits	Banquet**	Theater	Max Door Size	Loading Docks	
Hall A *	135,000	370′	360′	30' low	120′	658	7,080	10,000	25' x 16'	14	
Hall B *	90,000	370′	240′	30' low	120′	436	4,080	6,000	25' x 16'	8	
Hall C *	90,000	370′	240′	30' low	120′	436	4,080	6,000	25' x 16'	6	
Hall D *	109,000	294′	380′	29' low	120′	450	5,560	9,310	25' x 16'	8	
Hall E *	104,000	221′	518′	29' low	120′	400	5,210	8,900	25' x 16'	5	

^{*} Rooms with columns ** Rounds of 10 Capacities shown are maximum with no furniture equipment. Please allow for a 15% decrease in capacities for AV requirements.

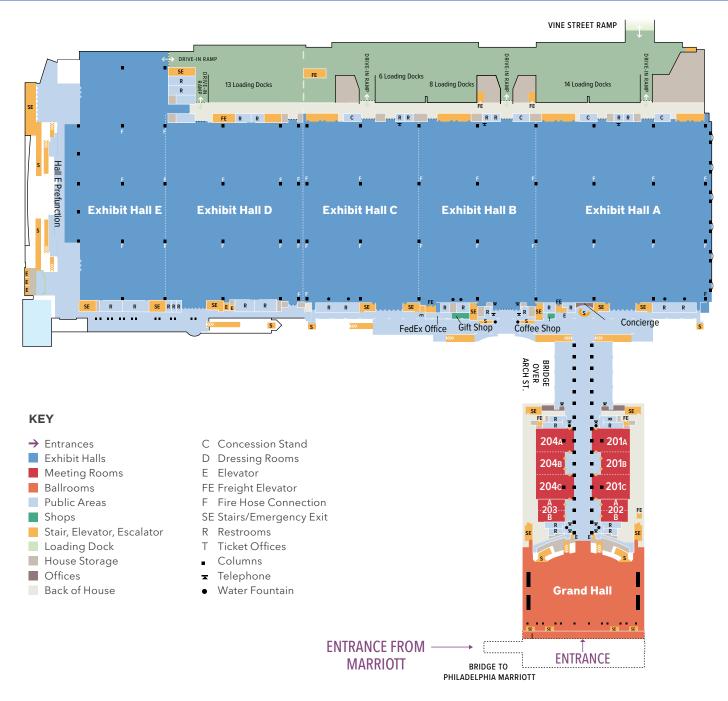



THE HISTORIC READING TERMINAL TRAIN SHED, ORIGINALLY BUILT IN 1892, IS THE ONLY REMAINING VICTORIAN ERA TRAIN SHED IN AMERICA.

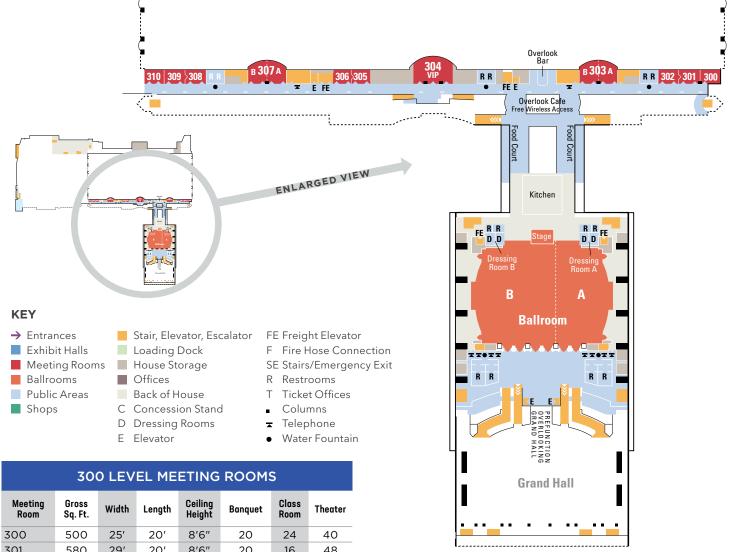
A SOARING, INSPIRING SPACE THAT CAN BE USED FOR REGISTRATION, MEAL FUNCTIONS, CYBERCAFÉS AND ANYTHING YOU CAN IMAGINE.



200 LEVEL







Meeting Room	Gross Sq. Ft.	Width	Length	Ceiling Height	Banquet	Class Room	Theater
300	500	25′	20′	8'6"	20	24	40
301	580	29′	20′	8'6"	20	16	48
302	580	29′	20′	8'6"	20	16	48
303-A	810	26′	27′	8'6"	50	40	80
303-B	810	26′	27'	8'6"	50	40	80
303-AB	1,431	54′	27′	8'6"	80	80	162
304 (VIP)	1,624	56′	29′	8'6"	100	100	208
305	520	26′	20′	8'6"	20	24	40
306	520	26′	20′	8'6"	20	24	40
307-A	810	26′	27'	8'6"	50	40	80
307-B	810	26′	27′	8'6"	50	40	80
307-AB	1,431	53′	27'	8'6"	80	80	162
308	580	29′	20′	8'6"	20	16	48
309	580	29′	20′	8'6"	20	16	48

8'6"

22'

286

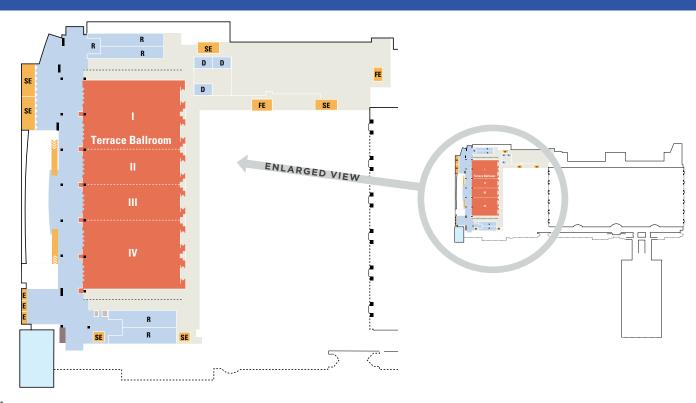
BALLROOM AB ABOVE 200 LEVEL											
Room	Gross Sq. Ft.	Width	Length	Ceiling Height	Banquet	Class Room	Theater				
Ballroom A	11,620	67′	156′	24' low	620**	640	1,235				
Ballroom B	18,330	107′	156′	42' high	960**	1,004	2,039				
Ballroom AB	31,512	202′	156′	42' high	2,000**	1,576	3,360				
Stage	34'W x 24' D										

^{**} At 6 ft. rounds with 12 seats per table Capacities shown are maximum with no furniture equipment. Please allow for a 15% decrease in capacities for AV requirements.

The largest CONVENTION CENTER BALLROOM IN THE NORTHEAST

THE VAST TERRACE BALLROOM IS THE SIZE OF A FOOTBALL FIELD AND CAN ACCOMMODATE UP TO 6,000 ATTENDEES.

310



KEY

→ Entrances

Exhibit Halls

■ Meeting Rooms ■ House Storage

Ballrooms

Public Areas

Shops

Stair, Elevator, Escalator

Loading Dock

Offices

Back of House

C Concession Stand

D Dressing Rooms

E Elevator

FE Freight Elevator

F Fire Hose Connection

SE Stairs/Emergency Exit

R Restrooms

Ticket Offices

Columns

Telephone

Water Fountain

400 LEVEL TERRACE BALLROOM											
Room	Gross Sq. Ft.	Width	Length	Ceiling Height	Banquet	Class Room	Theater				
1	18,216	147′	115′	36' low	1,080**	960	1,550				
П	9,488	147′	60′	36' low	600**	480	800				
Ш	9,488	147′	60′	36' low	600**	480	800				
IV	18,216	147′	115′	36' low	1,080**	960	1,550				
Total	55,408	147′	349′	36' low	3,360**	2,880	4,700				

** At 6 ft. rounds with 12 seats per table Capacities shown are maximum with no furniture equipment. Please allow for a 15% decrease in capacities for AV requirements.



FIND YOUR perfect

HOTEL

With more than 30,000 hotel rooms in the region at every price point, your attendees can enjoy their stay on any budget. Plus, we have over 14,000 rooms located within minutes of the Pennsylvania Convention Center:



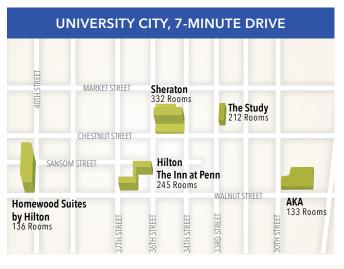
- Over 5,900 rooms within a 5-minute walk
- Over 11,100 rooms within a 10-minute walk
- Over 12,800 rooms within a 15-minute walk

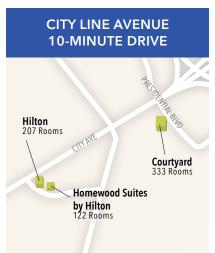




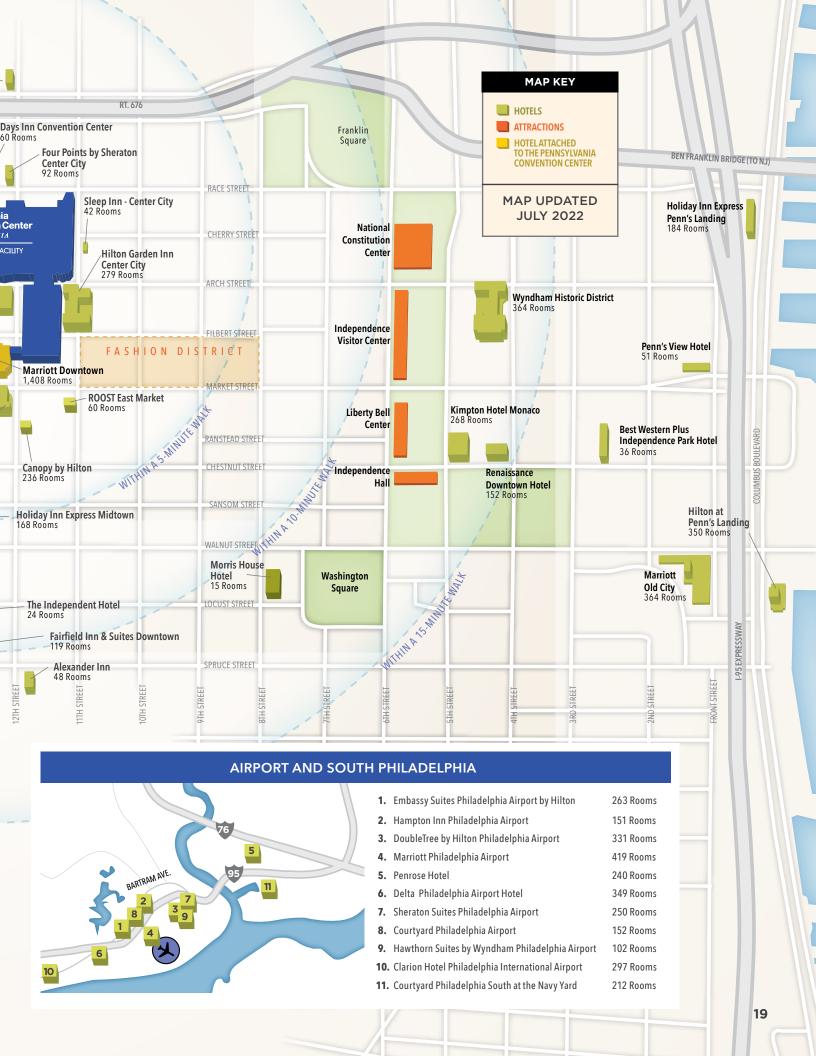








Best Western Plus Convention Center 107 Rooms









PHLCVB 215-636-3300 | discoverPHL.com Pennsylvania Convention Center Authority/ASM Global 215-418-4700 | PAconvention.com





